

Project		
AIA #	SIS #	
14	Ouantitu	C C Costion 114000



High Temperature Rack Conveyor Dishwashing Machine







SPECIFIER STATEMENT

Specified dishwasher will be Hobart CL44 Base steam tank heat model. Features include Complete Delime™ with Delime Notification, Auto Dispensing and Booster Guard™, capless anti-clogging wash arms, 202 racks per hour, 90 gallons per hour pumped final rinse, insulated ergonomic cabinet style doors, touchscreen controls with WiFi connectivity, and NSF approved (pending) pot and pan cycle mode. The 19.5" standard chamber height will accommodate up to (6) standard sheet pans at a time on an open-end sheet pan rack.

STANDARD FEATURES

- + 90 gallons per hour pumped final rinse
- + 202 racks per hour
- + Complete Delime[™] with Delime Notification, Auto Dispensing and Booster Guard[™]
- + Internal stainless steel pressure-less 18 kW booster heater (70°F rise)
 - Single point electrical connection standard
- + Capless, anti-clogging wash arms
- + Self-aligning wash manifolds
- + Large double door opening for ease of cleaning
- + 19.5" chamber height opening (accepts sheet pans)
- + Doors are insulated & hinged with door interlock switches
- + User-friendly smart touchscreen controls with diagnostics & troubleshooting
- + WiFi connectivity
- + SmartConnect app with machine status, temperature logs, error code reporting, and cost, consumption and usage analysis
- + Energy saver mode (programmable auto-shut down)
- + NSF rated configurable pot and pan cycle
- + Stainless steel self-draining pump and impeller
- + Single, sloping scrap screen and deep scrap basket
- + Rapid return conveyor drive mechanism
- + Service diagnostics
- + Door actuated drain closure
- + Vent fan control
- + Convertible hot water or low temperature final rinse
- + Booster heater control

OPTIONS & ACCESSORIES (Available at extra cost)

□ Standard, short and extended stainless steel vent hoods
 □ Non-booster
 □ Direct drive unloader – adds 38" length; Reference spec F48944 for more details
 □ Side loader – SL23 adds 23" length, SL30 adds 30" length; Reference specs F40926 and F40927 for more details
 □ Blower-dryer – adds 33¹/₄" to length; Reference spec F48945 (electric blower-dryer) and F48950 (steam blower-dryer) for more details (ships separate from dishmachine, contact Hobart Service for installation)
 □ Drain water tempering kit
 □ Flanged feet kit (requires two kits)
 □ Higher than standard chamber (24" opening)
 □ Table limit switch with 20' cable
 □ Correctional package (factory installed, contact Hobart for details)

☐ Factory-mounted circuit breakers (contact Hobart for details)

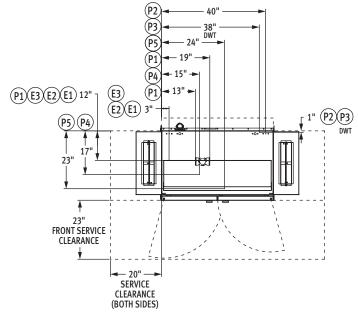
Approved by	Date	Approved by	Date

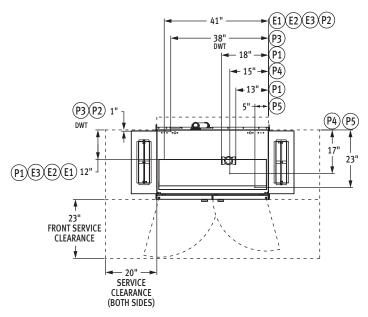
■ Water hammer arrester

□ External #150 steam booster heater



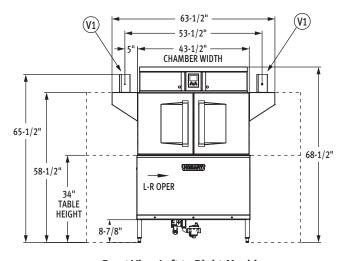
High Temperature Rack Conveyor Dishwashing Machine

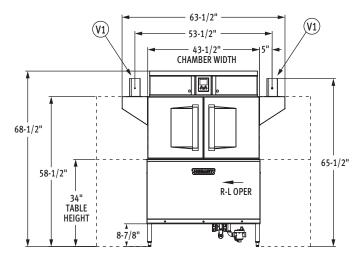




Top View Left to Right Machine

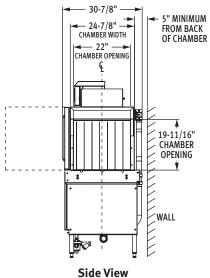
Top View Right to Left Machine





Front View Left to Right Machine

Front View Right to Left Machine



MODEL: CL44-BAS STEAM L-R OPERATION 00-563920 REV A MODEL: CL44-BAS STEAM R-L OPERATION 00-563930 REV A



High Temperature Rack Conveyor Dishwashing Machine

LEGEND

	Electrical Connections		
	SINGLE POINT CONNECTION		
E1	Electric connection, single point: motors, controls, with 18 kW electric booster heater, 65" AFF.		
	DUAL POINT CONNECTION WITH BOOSTER		
E2	Electric connection: motors, 62" AFF.		
E3	Electric connection: controls, 18kW booster heater, 65" AFF.		
Plumbing Connections			
P1	Drain: 2" FPT, 7-3/8" AFF, two possible connections; may be drained to either side of drain housing, plug opposite side.		
P2	Common hot water connection: 1/2" FPT, 12" AFF. See plumbing notes for required temperatures.		
Р3	Optional drain water tempering. Cold water connection: 1/2" FPT, 12" AFF, cold temperature 80°F maximum.		
P4	Steam coils: 10 to 50 PSI flowing, 3/4" FPT, 6" AFF.		
P5	Condensate return: a 10 PSI minimum differential pressure across the steam trap must be maintained. 3/4" FPT, 5" AFF, one connection (one bucket type trap furnished).		
Vent Connections			
V1	Optional vent hoods: 4" x 16" vent stack with damper. Load end 200 CFM, unload end 400 CFM.		

SPECIFICATIONS

Capacities
Racks per Hour (NSF rated)
Wash Tank (U.S. gallons)
Conveyor Speed (feet per minute)
Motor Horsepower
Drive
Wash
Final Rinse
Water Consumption
U.S. Gallons per Hour90
U.S. Gallons per Rack
Peak Drain Flow (U.S. gallons per minute)
Heating
Tank Heat, steam coils (pounds per hour) 65
Electric Booster (built-in) (kW for 70°F rise)
Electric Booster (field conversion) (kW for 40°F rise)
Venting
Load End (minimum CFM)
Unload End (minimum CFM)
Shipping Weight (approximate)595 lbs.
Crated Dimensions 53"L x 38"W x 79"H

E1	Single Point Electrical Connection with Internal Booster			
		(E1) Motors, Controls, 18 kW Booster Heater		
Vo	oltage	Rated Circuit Ampacity/ Amps Maximum Protective Device		
20	8/60/3	64.6	80	
240	0/60/3	57.0	70	
480	0/60/3	30.2	40	

E2	Dual Point Electrical Connection with Internal Booster				
E3	(Field Conversion Only)				
	(E2) Motors		(E3) Controls, 18 kW Booster Heater		
Voltage	Rated Amps	Minimum Supply Circuit Ampacity/ Maximum Protective Device	Rated Amps	Minimum Supply Circuit Ampacity/ Maximum Protective Device	
208/60/3	6.1	15	58.5	70	
240/60/3	5.2	15	51.8	70	
480/60/3	3.0	15	27.2	35	

WARNING: Electrical and grounding connections must comply with the applicable portions of the National Electrical Code and/or other local electrical codes.

CAUTION: Certain materials including silver, aluminum, and pewter are attacked by sodium hypochlorite (liquid bleach).

ATTN: Plumbing connections must comply with applicable sanitary, safety and plumbing codes.

CL44-BAS STEAM Page 3 of 4



High Temperature Rack Conveyor Dishwashing Machine

CL44-BAS Steam Heat Dissipation			
Booster	BTU/HR.		
	Latent	Sensible	
Without Booster	20,600	8,800	
12kW Booster	28,700	12,300	
18kW Booster	34,100	14,600	

NOTE: 18kW Booster Heater field convertible to 12kW when 140°F incoming water provided. (Conversion instructions located in machine control box. Contact factory for 12kW booster amperage ratings.)

NOTE: Additional Voltages and Amperages are available, see document F48913.

Plumbing Notes: Water hammer arrestor (meeting ASSE-1010 standard or equivalent) to be supplied (by others) in common water supply line at service connection.

Recommended water hardness to be 3 grains or less for best results.

Minimum incoming hot water temperatures:

110°F for 18kW internal booster

140°F for 12kW field converted internal booster

180°F without internal booster for high temperature sanitizing

130°F without internal booster for chemical sanitizing

Building flowing water pressure to dish machine is 20 to 65 PSI at the machine.

For convenience when cleaning, water tap should be installed near machine with heavy duty hose and squeeze valve.

For chemical sanitizing applications, feeder must be certified to NSF Standard 29. Flowing steam pressures above 50 PSI must have a pressure regulator (by others) installed in the steam line.

Shut off valve must be supplied (by others) in the steam line to the dishwasher.

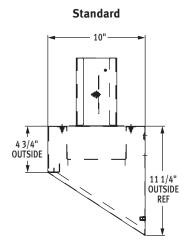
Miscellaneous Notes: All dimensions taken from floor line may be increased approximately 3/4" or decreased 1/2".

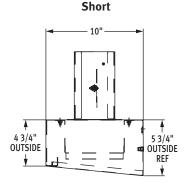
For HTS, add 4-5/16" to all dimensions above table line.

For HTS, add 15 lbs. to the domestic shipping weight of each model.

Electrical Note: Dishmachine not provided with internal GFCI protection.

VENT HOOD OPTIONS (Adjustable, vent stack can be adjusted 1" to either side)





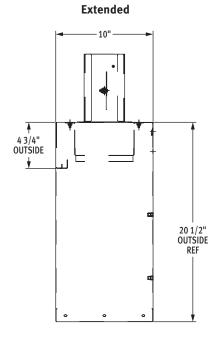
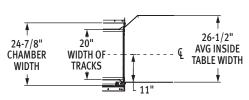
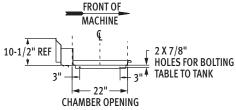


TABLE CONNECTION DETAILS

Tabling Connection: 44" inside tank (at table connection)



Suggested Track and Table Layout



View Showing Hole Locations in Turned Down Portion of Table



Sectional View Showing Table Connections

As continued product improvement is a policy of Hobart, specifications are subject to change without notice.